

_ Taking pride in our communities and town

Date of issue: Monday, 14 September 2020

| MEETING | SLOUGH OUTBREAK ENGAGEMENT BOARD | | |
|--|--|--|--|
| DATE AND TIME: | WEDNESDAY, 16TH SEPTEMBER, 2020 AT 5.00 PM | | |
| VENUE: | VIRTUAL MEETING | | |
| DEMOCRATIC SERVICES OFFICER: (for all enquiries) | JANINE JENKINSON 07511 048 406 | | |
| SUPPLEMENTARY PAPERS | | | |
| The following papers have been added to the agenda for the above meeting:- | | | |

Item 4 was not available for publication with the rest of the agenda.

PART 1

| AGENDA ITEM | REPORT TITLE | PAGE | WARD |
|----------------|------------------------------|--------|------|
| 4. | Local Covid-19 Status Report | 1 - 28 | All |



This page is intentionally left blank

Slough Borough Council Covid-19 recovery survey



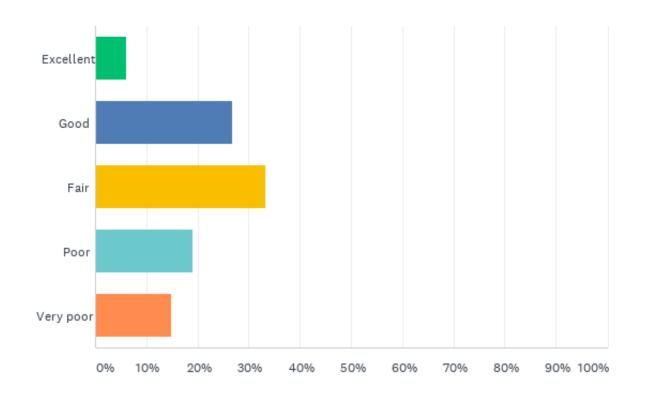
Total Responses

Date Created: Friday, July 17, 2020

Complete Responses: 289

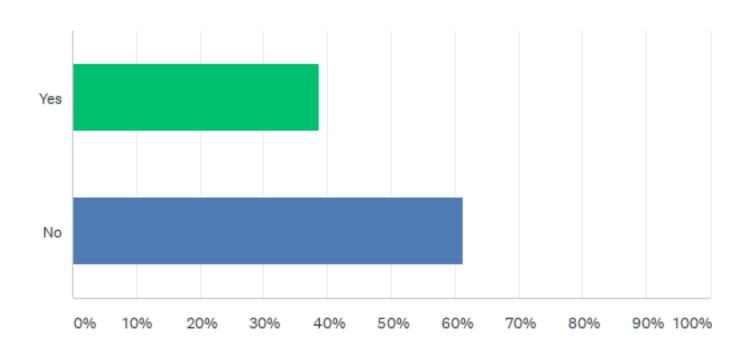
Q1: Overall, how would you rate the council's performance in managing the local response to Covid-19?

Answered: 348 Skipped: 8



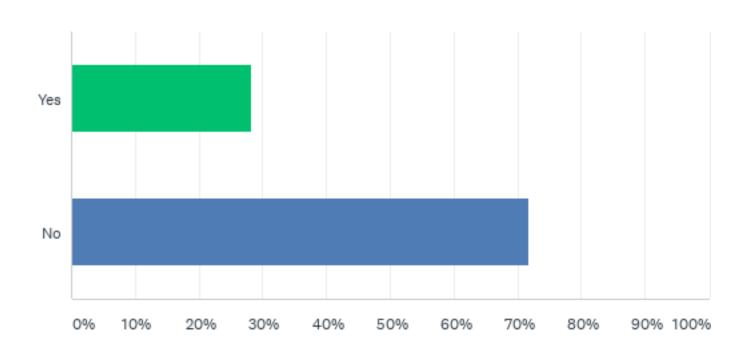
Q2: Were you aware of the One Slough volunteer hub offering support with food, prescriptions and welfare?

Answered: 354 Skipped: 2



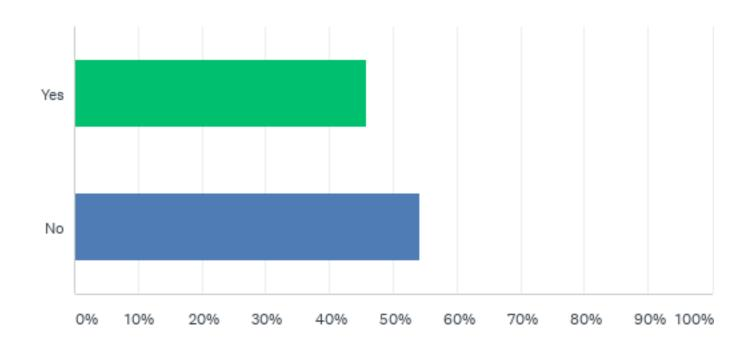
Q3: Were you aware of the extra financial assistance being offered by the council?

Answered: 354 Skipped: 2



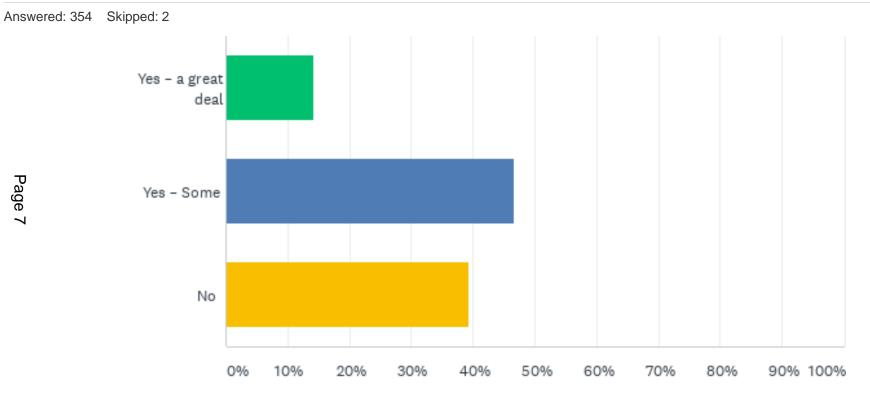
Q4: Were you aware of the council services affected by Covid-19 and how they were affected?

Answered: 353 Skipped: 3



Page 6

Q5: Did you see any council or Slough Public Health messaging about how to prevent Covid-19 or keeping healthy?



Q6: Which ward of Slough do you live in (your ward can be found on the letter you received telling you about this survey)

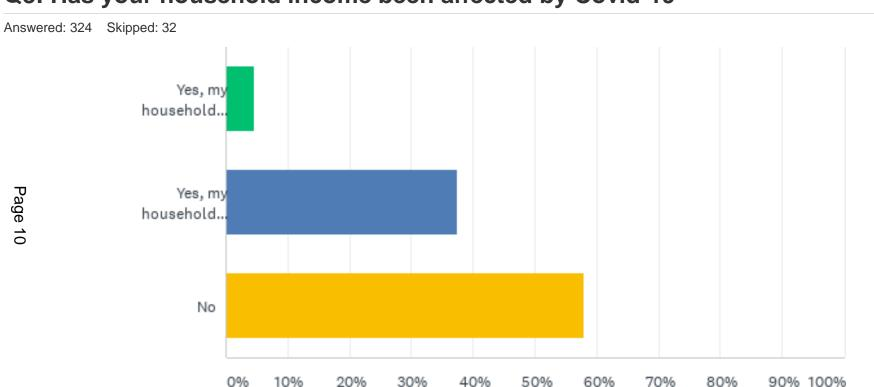
Answered: 323 Skipped: 33

| ANSWER CHOICES | RESPONSES | |
|---------------------------|-----------|-----|
| Baylis and Stoke | 2.17% | 7 |
| Britwell and Northborough | 7.74% | 25 |
| Central | 5.88% | 19 |
| Chalvey | 3.41% | 11 |
| Cippenham Green | 9.91% | 32 |
| Cippenham Meadows | 6.19% | 20 |
| Colnbrook with Poyle | 6.50% | 21 |
| Elliman | 1.55% | 5 |
| Farnham | 3.72% | 12 |
| Foxborough | 5.57% | 18 |
| Haymill and Lynch Hill | 6.81% | 22 |
| Langley Kedermister | 11.76% | 38 |
| Langley St. Mary's | 13.93% | 45 |
| Upton | 8.98% | 29 |
| Wexham Lea | 5.88% | 19 |
| TOTAL | | 323 |

Q7: What impact did Covid-19 have on your employment status?

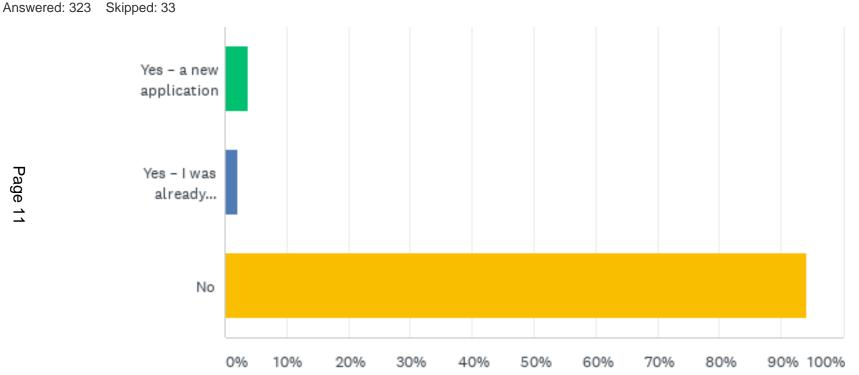
Answered: 323 Skipped: 33

| ANSWER CHOICES | RESPONS | SES |
|---|---------|-----|
| I remain employed on the same terms / hours as before Covid-19 | 45.82% | 148 |
| I remain employed but on different terms / hours than before Covid-19 | 6.19% | 20 |
| I have been furloughed | 10.53% | 34 |
| I have become unemployed | 5.88% | 19 |
| I am self employed / run a business and continued with my job | 4.02% | 13 |
| I am self employed / run a business and had to stop working | 3.41% | 11 |
| I remain unemployed as I was prior to Covid-19 | 5.26% | 17 |
| I remain retired as I was prior to Covid-19 | 18.89% | 61 |
| TOTAL | | 323 |



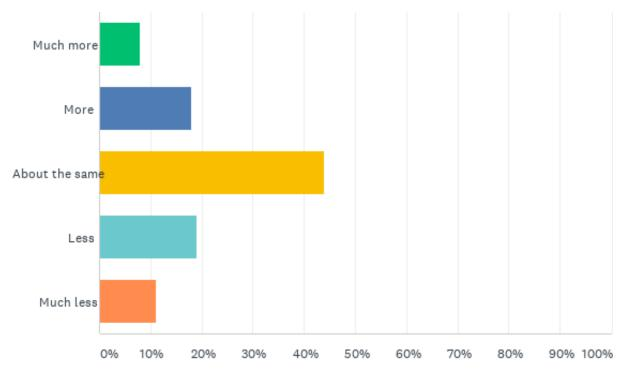
Q8: Has your household income been affected by Covid-19

Q9: Have you accessed any council support for financial hardship – for example local welfare payment, benefits, council tax support

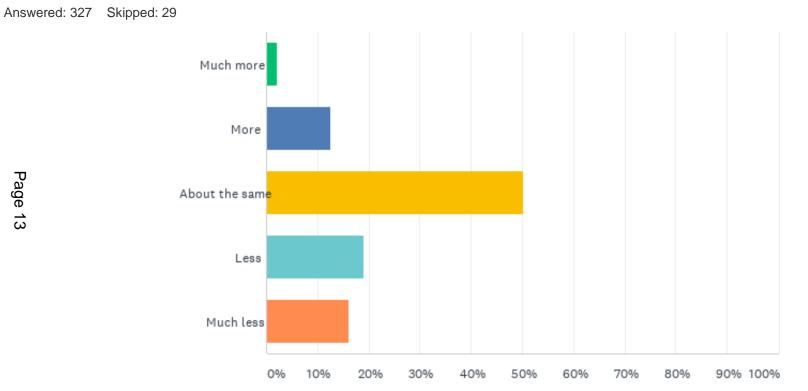


Q10: How often are you exercising now compared to before Covid-19?

Answered: 327 Skipped: 29

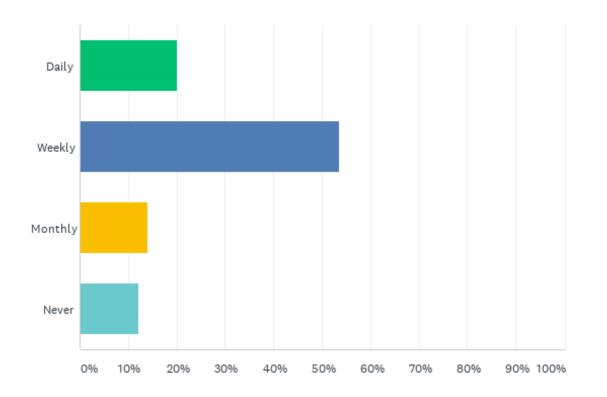


Q11: How connected do you feel to your local community now compared to before Covid-19?

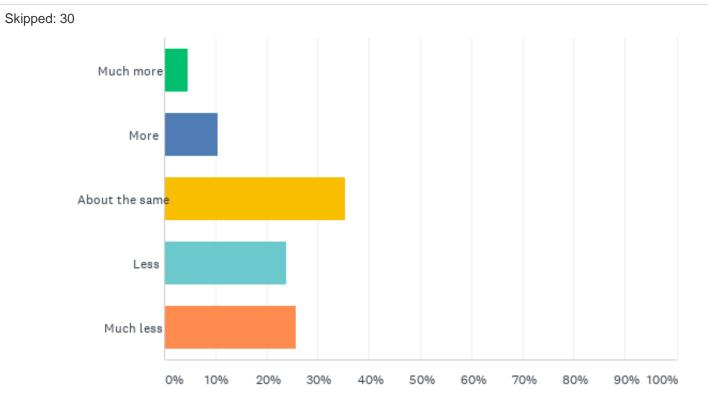


Q12: How often did you use local shops (within Slough) either by visiting or shopping online BEFORE Covid-19

Answered: 327 Skipped: 29



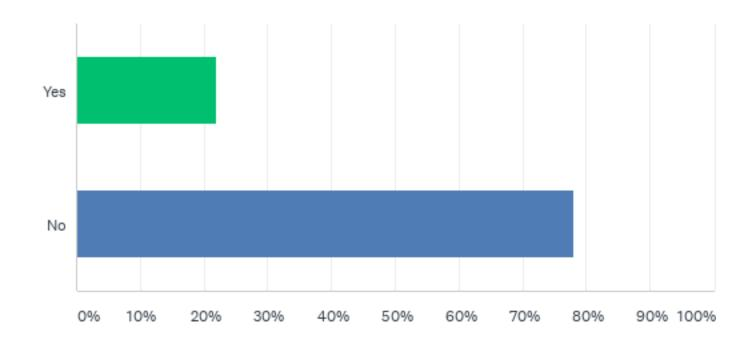
Q13: How often have you used local shops (within Slough) either by visiting or shopping online SINCE Covid-19?



Answered: 326

Q14: Have you volunteered to help in your community during Covid-19?

Answered: 328 Skipped: 28



Q15: What were your reasons for volunteering? (please tick all that apply)

Answered: 164 Skipped: 192

| ANSWER CHOICES | RESPONSE | S |
|--|----------|----|
| I was volunteering before Covid-19 and continued to do so | 22.56% | 37 |
| I wanted to help others and the community | 31.71% | 52 |
| I had extra time so could volunteer | 17.68% | 29 |
| I wanted a distraction from the situation | 9.15% | 15 |
| I thought it would help my own wellbeing and mental health | 15.24% | 25 |
| Other (please state) | 42.68% | 70 |
| Total Respondents: 164 | | |

Q16: What are your main concerns as we move out of lockdown and begin to recover? (Please tick your 3 highest concerns)

Answered: 298 Skipped: 58

| ANSWER CHOICES | RESPONSES | |
|---------------------------------------|-----------|-----|
| A second wave / local outbreak | 83.22% | 248 |
| Employment / financial / economic | 47.32% | 141 |
| Stress / mental health | 32.21% | 96 |
| Medical issues (non-Covid-19 related) | 22.15% | 66 |
| Childcare / Education | 23.49% | 70 |
| Housing / eviction / homelessness | 10.07% | 30 |
| Mass gatherings / events | 37.58% | 112 |
| International / nationwide travel | 19.13% | 57 |
| Isolation / Ioneliness | 15.77% | 47 |
| Other (please state) | 0.00% | 0 |
| Other (please state) | 9.06% | 27 |
| Total Respondents: 298 | | |

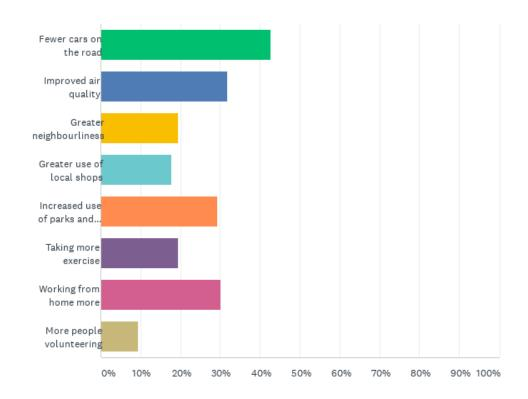
Q17: If the council's budget is severely affected by Covid-19 which services would you prioritise for funding? (Please tick your top 3)

Answered: 298 Skipped: 58

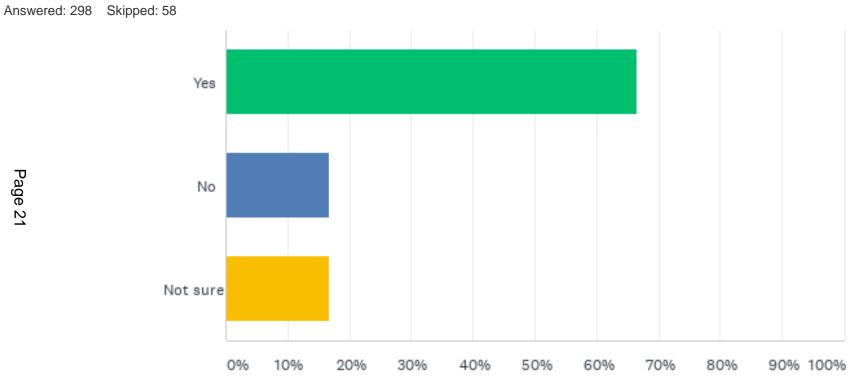
| ANSWER CHOICES | RESPONS | ES |
|--|---------|-----|
| Social care | 46.64% | 139 |
| Weekly bin collections | 53.36% | 159 |
| Libraries | 5.03% | 15 |
| Leisure facilities | 10.40% | 31 |
| Active transport – for example safe cycling and walking routes | 8.39% | 25 |
| Incentives for electric vehicles or non-use of cars | 2.01% | 6 |
| Air quality | 11.07% | 33 |
| Public transport | 13.76% | 41 |
| Parking provision and enforcement | 5.70% | 17 |
| Community centres | 5.70% | 17 |
| Arts and culture | 2.01% | 6 |
| Street cleaning | 23.49% | 70 |
| Parks and open spaces | 36.91% | 110 |
| Children's centres and childcare | 19.46% | 58 |
| Protecting renters from eviction | 11.74% | 35 |
| Homelessness and rough sleepers | 27.18% | 81 |
| Local welfare payments | 7.72% | 23 |
| Customer services | 4.03% | 12 |
| Other (please state) | 0.00% | 0 |
| Other (please state) | 5.37% | 16 |
| Total Respondents: 298 | | |

Q18: What are the positive impacts of Covid-19 in Slough which you would like to keep in the future?

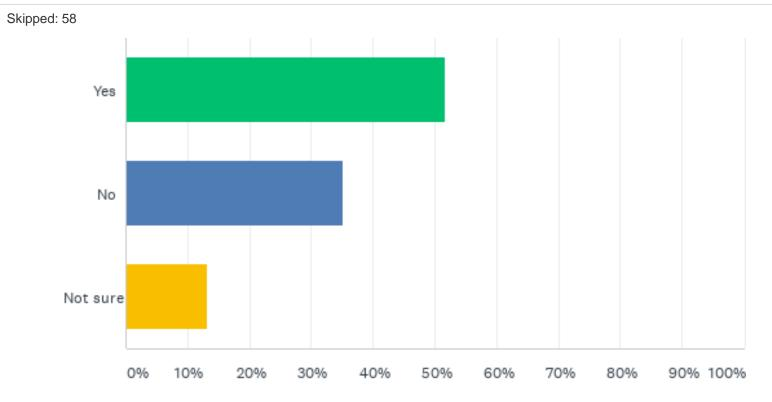
Answered: 298 Skipped: 58



Q19: When supporting the economy, do you think the council should include improving the environment of Slough



Q20: Do you think the council should be continuing to promote walking and cycling and work with partners to improve public transport?



Answered: 298

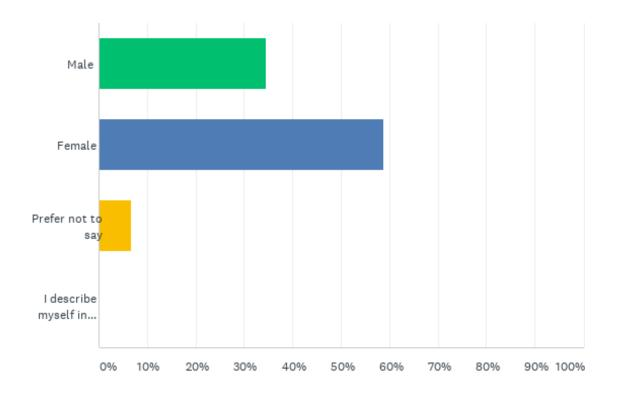
Q23: Which of these ethnic groups do you consider you belong to?

Answered: 280 Skipped: 76

| ANSWER CHOICES | RESPONSES | |
|---|-----------|-----|
| White - British | 61.07% | 171 |
| White - Irish | 1.79% | 5 |
| Any other White background (please state) | 7.86% | 22 |
| Mixed - White & Black Caribbean | 0.36% | 1 |
| Mixed - White & Black African | 0.36% | 1 |
| Mixed - White & Asian | 0.71% | 2 |
| Any other Mixed background (please state) | 0.36% | 1 |
| Black or Black British - Caribbean | 0.71% | 2 |
| Black or Black British - African | 1.43% | 4 |
| Any other Black background (please state) | 0.00% | 0 |
| Asian or Asian British - Indian | 8.93% | 25 |
| Asian or Asian British - Pakistani | 3.21% | 9 |
| Asian or Asian British - Bangladeshi | 0.36% | 1 |
| Asian or Asian British - Sikh | 4.64% | 13 |
| Any other Asian background (please state) | 0.00% | 0 |
| Chinese | 0.36% | 1 |
| Other ethnic group (please state) | 0.36% | 1 |
| Prefer not to say | 7.50% | 21 |
| TOTAL | | 280 |

Q24: Which of the following best describes your gender?

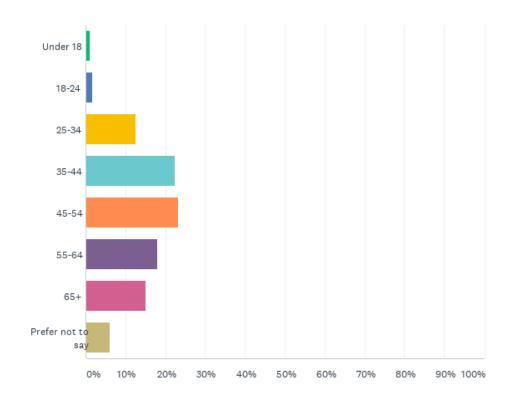
Answered: 286 Skipped: 70



Page 24

Q25: Which age range are you in?

Answered: 285 Skipped: 71



Themes - positive and negative

Positive

- Bin collections
- Voluntary sector
- Social media
- Communications
- Help to vulnerable
- Street cleaning

Negative

- Bus lane
- People breaching regulations
- No enforcement
- No council tax assistance
- High Street social distancing
- Lack of communication

What kind of facilities and infrastructure would you like Slough to have in 20 years' time – for example thinking about the town centre, community buildings, public spaces, housing, leisure, transport and anything else you think is important?

Priority Themes

- High Street / town centre
- Green spaces / parks
- Housing social and affordable
- Transport cheaper, traffic management, more frequent, cycle routes (Dutch concept)
- Youth facilities

Secondary themes

- NHS services GPs, mental health, hospital
- Visible policing
- Play centres
- Safer play areas

What would you like life in Slough to be like for the people who live here in 20 years' time – for example thinking about health, wellbeing, equality, education, employment and anything else you think is important?

Primary themes Secondary themes Safety • Eclectic Clean • Respectful • Employment Affordable Education Modern • Fair • Community Inclusive • Greener Accessible Listening • Equal Social Vibrant

• Healthy